



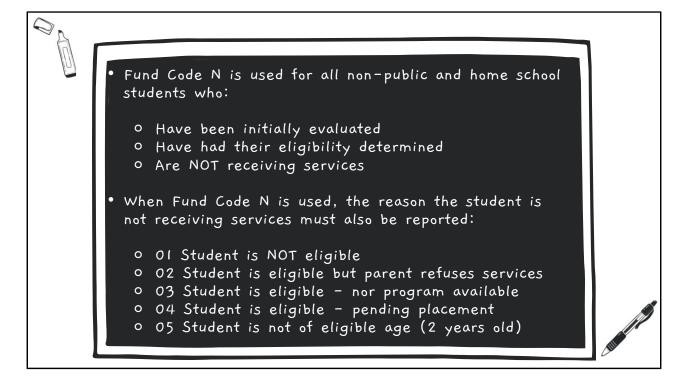
How is Indicator Data Collected in I-Star?

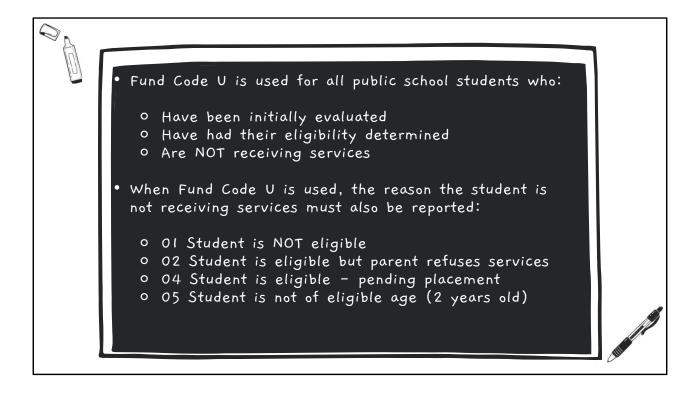
Step 1: <u>Initial</u> Eligibility Determination Meeting is held.

Step 2: Regardless of the outcome of the eligibility, an approval record is added to I-Star for the student.

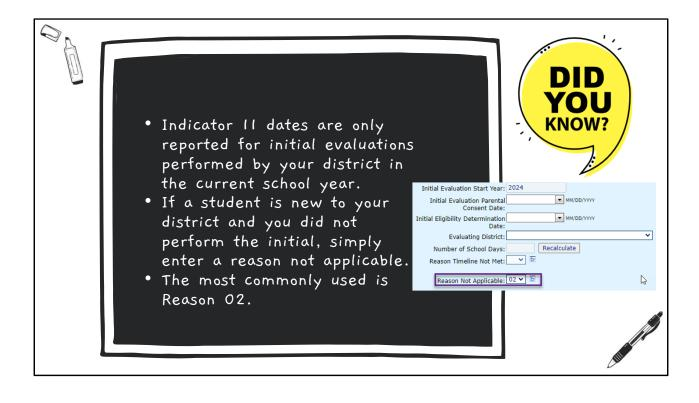
Step 3: For a public student that does not receive services, the Fund Code is "U". For a nonpublic student, the Fund Code is "N".











Step 5: Click	Add to enter
Step 6: Enter meeting.	Istart Year Parental Consent Date Eligibility Determination Date Evaluating District r the appropriate Indicator data supplied from the Initial Evaluation Start Year: 2024 Initial Evaluation Parental MM/DD/VVVY Consent Date: MM/DD/VVVY Initial Eligibility Determination MM/DD/VVVY Date: Evaluating District Evaluating District: Harrisburg CUSD 3 - 20-083-0030-26-0000
	Number of School Days: Recalculate Reason Timeline Not Met: Reason Not Applicable: Reason N

• Student	Consent Date:	mined within 60 s	
	Reason Not Applicable:		

